Jayflex[™] DINP

Ex on Mobil

Enhanced wire and cable applications

Energy lives here



Key advantages

- Significant cost savings (lower plasticizer density)
- Increased plasticizer retention (lower volatility)
- Suitable for broader range of applications (better aging performance)
- Higher extrusion rate and productivity

Jayflex[™] DINP offers the optimal balance of processability and performance for your wire and cable applications.

By creating opportunities for cost savings and improved performance of wire and cable products, Jayflex DINP is a cost-effective substitute for DOP in many flexible PVC applications.

Significant cost savings (lower plasticizer density)

Alternatively, the lower density of Jayflex DINP allows the amount of filler to be increased, thereby reducing the formulation cost.

Raw Material	Density (g/cm³)	Formulation A (phr)	Formulation B (phr)	Formulation C (phr)
SPVC	1.4	100	100	100
DOP	0.986	50	0	0
DINP	0.974	0	50	52
Filler	2.7	50	50	54
Formulation	Density (g/cm³)	1.4219	1.4156	1.4218

To explore your formulation possibilities, please contact your local ExxonMobil Sales Representative.

Increased plasticizer retention (lower volatility)

Due to its higher molecular weight, Jayflex DINP is discernibly less volatile than DOP, which means lower plasticizer evaporation during the gelation/fusion process and lower plasticizer loss during the product lifecycle. Along with helping you meet industrial wire and cable standards, Jayflex DINP can also help you improve the performance of your wire and cable products — from less cracking and fogging to better aging and longer service life.

Percentage of neat plasticizer weight loss (after 24h at 155°C forced ventilated oven)



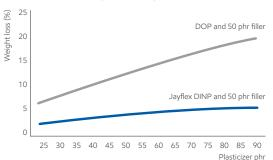
Data source: TSR 2015-048 Test Method: Based on ASTM D2288

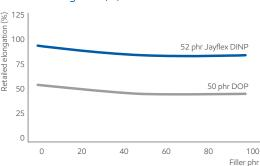
Suitable for broader range of applications (better aging performance)

When wire and cable products age and are exposed to heat, their mechanical properties (such as elongation and tensile strength) deteriorate. This is especially true when using lower-molecular weight plasticizers such as DOP. In contrast, the superior mechanical properties of Jayflex[™] DINP can significantly improve durability, extend the service life of your wire and cable products, meet a wider variety of specifications and allow your final products to be produced in a broader range of insulation thicknesses.

Weight loss (%) vs. plasticizer phr

Retained elongation (%)





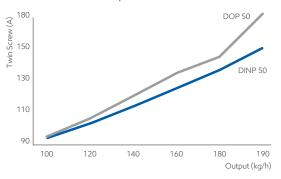
COPPCO model simulation based on UL1581 Formulation: S-PVC 100 phr, DOP or DINP 25-95, CaCO₃ 50 phr. Condition: Dumbbell specimen: ~1mm forced ventilation oven aging for 7 days at 100°C with air exchanged ~125 times/hr.

COPPCO model simulation based on UL1581 Formulation: S-PVC 100 phr, CaCO₃ 0-100 phr. Condition: Dumbbell specimen: ~1mm forced ventilation oven aging for 7 days at 100°C with air exchanged ~125 times/hr.

Energy saving or higher output seen in compounding step with DINP

Jayflex DINP based compounds result in lower motor amperage (lower energy consumption) for the same output depending on extrusion conditions and equipment. At a given motor amperage, Jayflex DINP based compounds can yield higher output. Plasticizer structure and molecular weight influence the lubricating effect of plasticizer. Jayflex DINP plasticizer exhibits lower density (more volume per weight), increasing their external and decreasing their internal lubricating action. ⁽¹⁾

Twin Screw (Am) - Output



Formulation

Raw Material	Formulation A	Formulation B
SPVC-K70	100	100
DOP	50	
DINP		50
Ca/Zn Stabilizer	5	5
Stearic acid	0.25	0.25
Filler (CaCO ³)	50	50

Process Parameters: Screw speed: 150rpm, Die head temperature: 160C, Twin screw barrel temperature: 140C

Note: (1) Lubrication, Single screw extrusion rates and plasticizer structure in flexible PVC compounds. Journal of Vinyl & Additive Technology, 2007, 13(1):22–25, Paul H. Daniels, ExconMobil Chemical Company



Contact us for more information: www.exxonmobilchemical.com

©2016 ExconMobil. ExconMobil, the ExconMobil logo, the interlocking "X" device and other product or service names used herein are trademarks of ExconMobil unless indicated otherwise. This document may not be distributed, displayed, copied or altered without ExconMobil's prior written authorization. To the extent ExconMobil authorizes distributed, displaying and/or copying of this document, the user may do so only if the document is unaltered and complete, including all of its headers, footers, disclaimers and other information. You may not copy this document to or reproduce it in whole or in part on a website. ExconMobil does not guarantee the typical (or other) values. Any data included herein is based upon analysis of representative samples and not the actual product shipped. The information in this document relates only to the named product or materials when not in combination with any other product or materials. We based the information on data believed to be reliable on the date compiled, but we do not represent, warrant, or otherwise guarantee, expressly or impliedly, the merchantability, fitness for a particular purpose, freedom from patent infringement, suitability, accuracy, reliability, or completeness of this information or the product and any process in its territories of interest. We expressly disclaim liability for any loss, damage or injury directly or indirectly suffered or incurred as a result of or related to anyone using or relying on any of the information in this document. This document is not an endorsement of any non-ExconMobil product or process, and we expressly disclaim any contrary implication. The terms "we," "our," "ExconMobil Corporation, or any affiliate either directly or indirectly stewarded.